KINDRED

URBAN COLLECTION

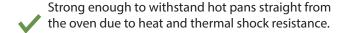
DOUBLE BOWL 31" TOPMOUNT/DROP IN SINK

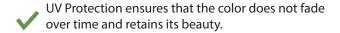
MODEL: MGCM2031-9PWT (POLAR WHITE) MODEL: MGCM2031-9SG (STONE GREY) MODEL: MGCM2031-9SLG (SLATE GREY) MODEL: MGCM2031-9ON (ONYX)

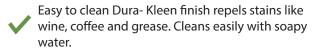
MODEL: MGCM2031-9MBK (MATTE BLACK)
MODEL: MGCM2031-9CHA (CHAMPAGNE)

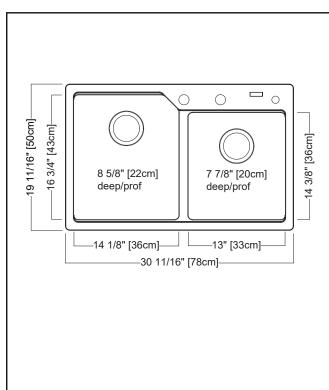
MODEL: MGCM2031-9ES (MOCHA)

Made from high quality quartz and acrylic resin that makes the sink robust and hard wearing.











TECHNICAL FEATURES

OVERALL SINK SIZE (OD) 19 11/16" FB x 30 11/16" LR LARGE BOWL SIZE (ID) 16 3/4" FB x 14 1/8" LR x

8 5/8" DP

SMALL BOWL SIZE (ID) 14 3/8" FB x 13" LR x 7 7/8" DP

MINIMUM CABINET SIZE 33"

CORNER RADIUS 15 mm

DRAIN HOLE LOCATION Rear

INSTALLATION TYPE Topmount/Drop In
SOUND DAMPENING Natural Sound Absorbing

Material 49.0 lbs

WARRANTY Limited Lifetime

COUNTRY OF ORIGIN Slovakia

WFIGHT

INCLUDED/OPTIONAL ACCESSORIES

STRAINER BASKET 1135 - 2 INCLUDED

BOTTOM GRID BG430S
BOTTOM GRID BG440S
CUTTING BOARD BB10
COLANDER C417P

PWT

SG

SLG

ON

MBK

CHA

ES

KINDRED-SINKWARE.COM